

**

WESTERN PRODUCTS

7777 NORTH 73RD STREET P.O. BOX 23045

MILWAUKEE, WISCONSIN 53223
A DIVISION OF DOUGLAS DYNAMICS, INC.

Rubber Cutting Edge Assembly

INSTALLATION INSTRUCTIONS, DIAGRAMS & PARTS LIST

WARNING: Block blade in a raised position when installing rubber cutting edge. A falling blade can cause serious injury.

- 1. Raise blade and position on blocking.
- 2. Remove steel cutting edge.
- 3. If required, cut rubber cutting edge and clamp bar as shown in diagrams 1, 2, or 3 below.
- Install rubber cutting edge, clamp bar, and bolts and locknuts. Position cutting edge as high as slots permit before tightening bolts.
- As rubber cutting edge wears, loosen bolts and slide it down. Reverse cutting edge when top of slots is reached.

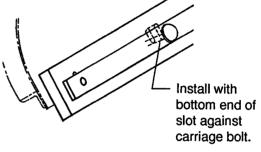


Diagram No. 1 — (For 6'6", 7' or 7'6" blades)

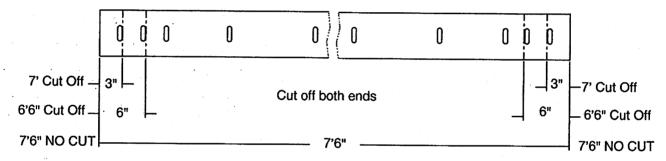


Diagram No. 2 — (For 8', 8'6", or 9' Blades except 9' Heavyweights)

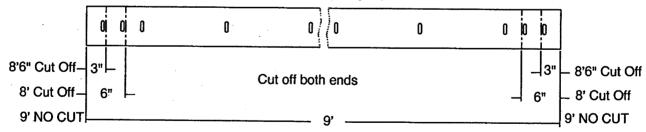

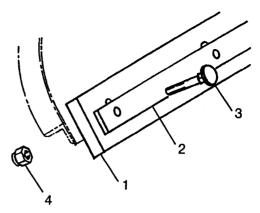


Diagram No. 3 — (For 9' or 10' Heavyweight Blades)





PARTS LIST

Item	Part No.	Qty.	Description	PARTS DIAGRAM	
For 6'6", 7' or 7'6" blades — (Diagram No. 1, page 1)					
	60825	1	RUBBER CUT ASSY 6'6" 7' 7'6"		
. 1	. 60826	1	RUBBER CUT EDGE 6'6" 7' 7'6"		
2	. 60827	1	CLAMP BAR 6'6" 7' 7'6"		
3	. 90249	8 .	1/2-13X2-3/4 CB G5 ZP		
4	. 91335	8	1/2-13 PT HX LK NUT NYIS ZYC		

For 8', 8'6", or 9' Blades except 9' Heavyweights — (Diagram No. 2, page 1)

	62556	1	RUBBER CUT EDGE ASSY 8' 8'6" 9'
1	. 62344	1,	RUBBER CUT EDGE 8' 8'6" 9' (Except 9' Heavyweight)
2	. 62346	1 .	CLAMP BAR 8' 8'6" 9' (Except 9' Heavyweight)
3	. 90249	10	1/2-13X2-3/4 CB G5 ZP
4	. 91335	10	1/2-13 PT HX LK NUT NYIS ZYC

For 9' or 10' Heavyweight Blades — (Diagram No. 3, page 1)

	60831	1	RUBBER CUT ASSY 9' 10'
1	. 60832	1	RUBBER CUT EDGE 9' 10' (Heavyweights)
2	. 60833	1	CLAMP BAR 9' 10' (Heavyweights)
3	. 90265	12	5/8-11X2-3/4 CB G5 ZP
4	. 91337	12	5/8-11 PT HX LK NUT NYIS ZYC

Indented parts are included in the assembly under which they are listed. Quantities shown are included with the assembly.

ABBREVIATION KEY

ASSY CB	Assembly Carriage Bolt
G	Grade
HX	Hex (Head)
LK	Lock
NYIS	Nylon Insert
PT	Prevailing Torque
ZP	Zinc Plated
ZYC	Zinc Yellow Chromate