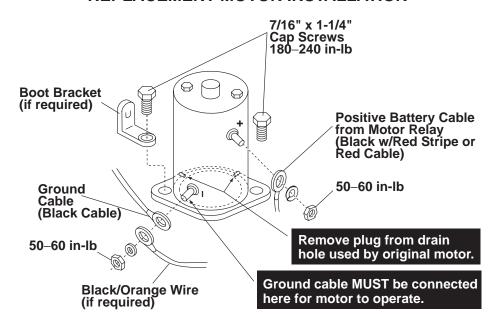
REPLACEMENT MOTOR INSTALLATION

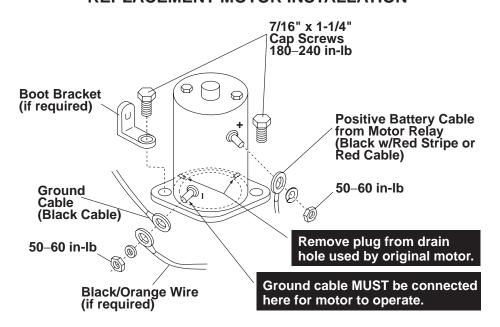


Lit. No. 13645, Rev. 03

Printed in U.S.A.

November 15, 2007

REPLACEMENT MOTOR INSTALLATION

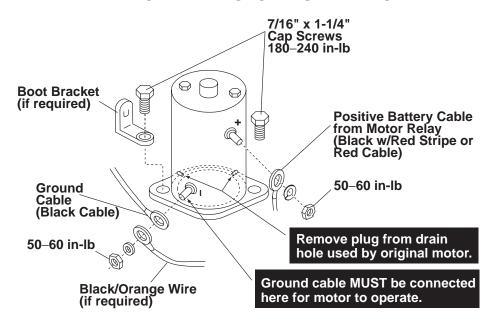


Lit. No. 13645. Rev. 03

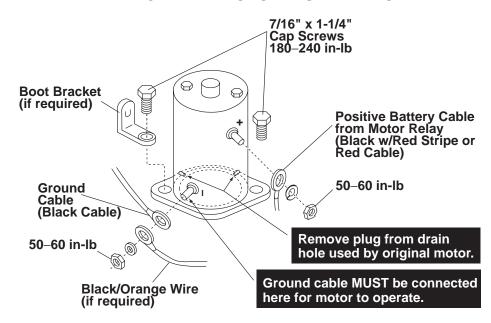
Printed in U.S.A.

November 15, 2007

REPLACEMENT MOTOR INSTALLATION

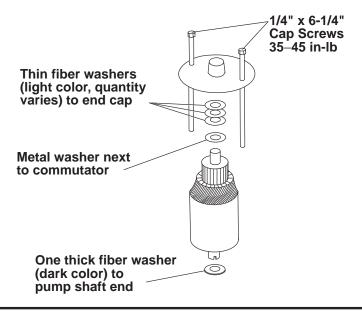


REPLACEMENT MOTOR INSTALLATION



Lit. No. 13645, Rev. 03 Printed in U.S.A. November 15, 2007 Lit. No. 13645, Rev. 03 Printed in U.S.A. November 15, 2007

If armature is disassembled out of the motor frame, proper washer placement is critical during reassembly.

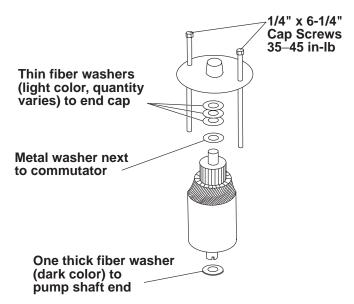


Lit. No. 13645, Rev. 03

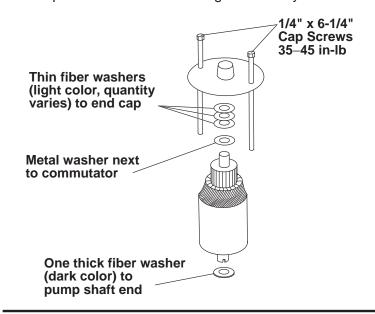
Printed in U.S.A.

November 15, 2007

If armature is disassembled out of the motor frame, proper washer placement is critical during reassembly.



If armature is disassembled out of the motor frame, proper washer placement is critical during reassembly.

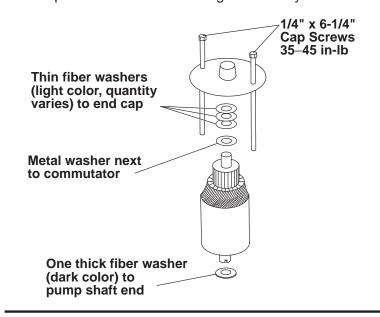


Lit. No. 13645, Rev. 03

Printed in U.S.A.

November 15, 2007

If armature is disassembled out of the motor frame, proper washer placement is critical during reassembly.



Lit. No. 13645, Rev. 03 Printed in U.S.A. November 15, 2007 Lit. No. 13645, Rev. 03 Printed in U.S.A. November 15, 2007